

C-S28HW2S28HP-P1M

Huawei® to HP® TAA Compatible 25GBase-CU SFP28 to SFP28 Direct Attach Cable (Passive Twinax, 1m)

Features:

- Up to 25Gbps bi-directional data links
- Compliant with SFF-8402
- Hot-pluggable
- AC coupled inputs and outputs
- 100 Ohm differential impedance
- Enhanced EMI design
- Single power supply 3.3V
- Operating Temperature: 0 to 70 Celsius
- RoHS Compliant and Lead-Free



Applications:

• 25GBase Ethernet

Product Description

This Huawei® to HP® dual oem compatible 25GBase-CU SFP28 to SFP28 passive direct attach cable has a maximum reach of 1.0m (3.3ft). It is 100% Huawei®to HP® compatible and has been programmed, uniquely serialized, data-traffic and application tested to ensure that it is compliant and functional. This cable will initialize and perform identically to Huawei®and HP®'s individual cables and is built to meet or exceed OEM specifications. This product complies with MSA (Multi-Source Agreement) standards and is TAA (Trade Acts Agreement) compliant. We stand behind the quality of our products and proudly offer a limited lifetime warranty.

ProLabs' transceivers are RoHS compliant and lead-free.

TAA refers to the Trade Agreements Act (19 U.S.C. & 2501-2581), which is intended to foster fair and open international trade. TAA requires that the U.S. Government may acquire only "U.S. – made or designated country end products."



General Specifications

Parameter	Symbol	Min.	Тур.	Max.	Unit	Notes
Data Rate	DR		25		Gbps	1
Bit Error Rate	BER			10-12		
Operating Temperature	Тс	0		70	°C	2
Storage Temperature	Tstg	-40		85	°C	3
Supply Current	Icc			4	mA	4
Input Voltage	Vcc	3.14	3.3	3.46	V	4
Cable Impedance	Z	90	100	110	Ω	
Product Weight	GD		78		g/PCS	5
Cable Weight	GC		32		G/M	
Dust Cap Weight	GS		0.80		g/PCS	

Notes:

- 1. IEEE 802.3by.
- 2. Case temperature.
- 3. Ambient temperature.
- 4. For electrical power interface.

Cable Dimensions and Insertion Loss Level

Length	Standard Wire	Cable Diameter OD	Minimum Bending	Insertion Loss Level	Tolerance Range
	Gauge AWG	(mm)	Radius R (mm)	(Note 1)	(±cm)
1m	30AWG	4.6	26	CA-25G-N	2

Notes:

1. Cable insertion loss classification standard IEEE 802.3by 110-10.

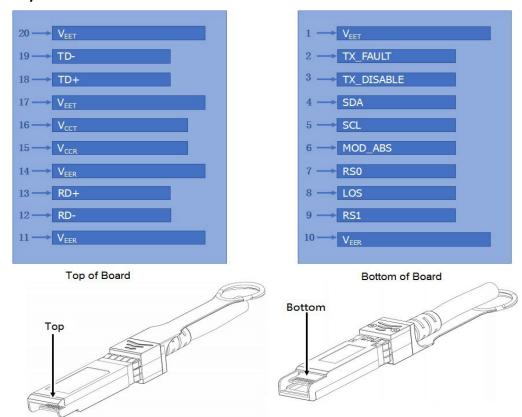
Pin Descriptions

Pin	Symbol	Symbol Name/Description		
1	VeeT	Transmitter Ground (Common with Receiver Ground).		
2	Tx_Fault	Transmitter Failure Alarm. Not Used.		
3	Tx_Disable	Not Used. The signal turns off the module transmitter when it is "high" or "open."		
4	SDA	Data Line for Serial ID.		
5	SCL	Clock Line for Serial ID.	2	
6	MOD_ABS	Module Absent. Grounded within the module.		
7	RS0	No Connection Required.		
8	LOS	Loss of Signal Indication. "Logic 0" indicates normal operation.		
9	RS1	No Connection Required.		
10	VeeR	Receiver Ground (Common with Transmitter Ground).		
11	VeeR	Receiver Ground (Common with Transmitter Ground).		
12	RD-	Receiver Inverted Data Out. AC Coupled.		
13	RD+	Receiver Non-Inverted Data Out. AC Coupled.		
14	VeeR	Receiver Ground (Common with Transmitter Ground).		
15	VccR	Receiver Power Supply.		
16	VccT	Transmitter Power Supply.		
17	VeeT	Transmitter Ground (Common with Receiver Ground).		
18	TD+	Transmitter Non-Inverted Data In. AC Coupled.		
19	TD-	Transmitter Inverted Data In. AC Coupled.		
20	VeeT	Transmitter Ground (Common with Receiver Ground).		

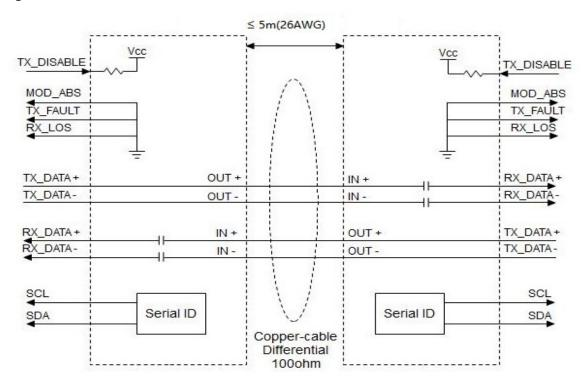
Notes:

- 1. The circuit ground is isolated from the chassis ground.
- 2. Should be pulled up with $4.7k\Omega$ to $10k\Omega$ on the host board to a voltage between 2V and 3.6V.

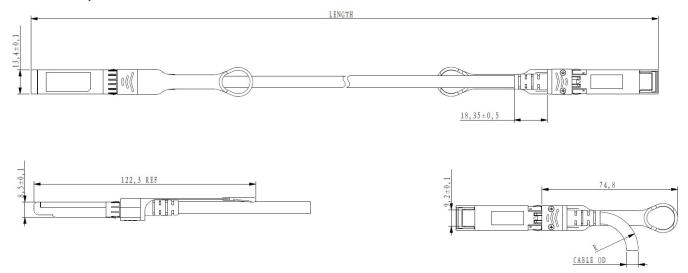
Electrical Pad Layout



Block Diagram of Transceiver



Mechanical Specifications



Unmarked Tolerance <u>+</u>0.2 Unit: mm

About ProLabs

Our experience comes as standard; for over 15 years ProLabs has delivered optical connectivity solutions that give our customers freedom and choice through our ability to provide seamless interoperability. At the heart of our company is the ability to provide state-of-the-art optical transport and connectivity solutions that are compatible with over 90 optical switching and transport platforms.

Complete Portfolio of Network Solutions

ProLabs is focused on innovations in optical transport and connectivity. The combination of our knowledge of optics and networking equipment enables ProLabs to be your single source for optical transport and connectivity solutions from 100Mb to 400G while providing innovative solutions that increase network efficiency. We provide the optical connectivity expertise that is compatible with and enhances your switching and transport equipment.

Trusted Partner

Customer service is our number one value. ProLabs has invested in people, labs and manufacturing capacity to ensure that you get immediate answers to your questions and compatible product when needed. With Engineering and Manufacturing offices in the U.K. and U.S. augmented by field offices throughout the U.S., U.K. and Asia, ProLabs is able to be our customers best advocate 24 hours a day.















Contact Information

ProLabs US

Email: sales@prolabs.com Telephone: 952-852-0252

ProLabs UK

Email: salessupport@prolabs.com Telephone: +44 1285 719 600